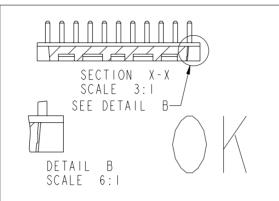
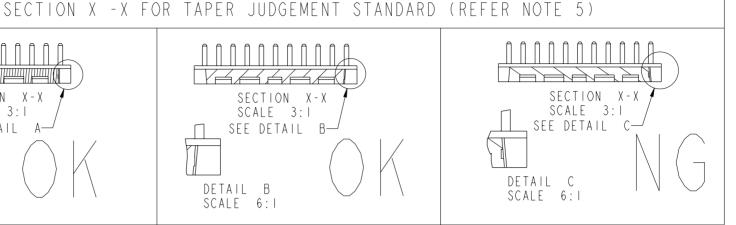


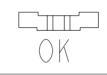


SECTION X-X SCALE 3:1 SEE DETAIL DETAIL A SCALE 6:1

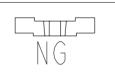




DETAIL D FOR HOUSING DRAFT ANGLE JUDGEMENT (REFER NOTE 5)







NOTES

I. MATERIAL:

HOUSING: LCP, BLACK, UL94V-0 CONTACT: PHOSPHOR BRONZE

2. FINISH:

1.27-5.00 um NICKEL UNDERPLATE OVERALL 0.10-0.30 um GOLD AT CONTACT AREA 0.05-0.20 um GOLD AT SOLDER AREA

3. COPLANARITY OF TERMINAL: 0.1 mm MAX.

4. NO REMAINS OF GATING AND REMOVAL OF REMAINS ARE ALLOWED ON HOUSING SURFACES.

5. IF DRAFT ANGLE IS APPLIED (AS SHOWN IN SECTION X-X AND DETAIL D). ONLY THE INDICATED "OK" FEATURES ARE ALLOWED WITH DIMENSIONS WITHIN THE TOLERANCE RANGE.

6. PRODUCT SPECIFICATION: GS-12-391.

7. PACKAGING SPECIFICATION: GS-14-1088

8. THIS PRODUCT MEETS EUROPEAN UNION DIRECTIVES AND OTHER COUNTRY REGULATIONS AS DESCRIBED IN GS-22-008.

9. THE HOUSING WILL WITHSTAND EXPOSURE TO 260°C. PEAK TEMPERATURE FOR 10 SECONDS IN A CONVECTION, INFRA-RED OR VAPOR PHASE REFLOW OVEN.

10. THIS PRODUCT COMPLIES WITH:

NICA00001-0451 COMMON SPECIFICATION ON MATERIAL-CAUSED FAILURES NICA00001-5468

AICA00051-0560 GENERAL SPECIFICATION ON SUBSTANCE CONTROL REQUIREMENTS LOCA52300-078X CONNECTOR PURCHASE SPECIFICATION

SYMBOL WILL BE NEXT TO ANY DIMENSION, VIEW OR NOTE WHICH HAS BEEN MODIFIED WITH THE CURRENT DRAWING REVISION.

B+B I.25P HEADER catalog no

10052607

CUSTOMER COPY sheet 2 of 2

Rev.

R

REV F - 2006-04-17

PDM: Rev:D